PRESENTING YOURSELF ON THE UC APPLICATION

Transfer

2024-2025 UC Undergraduate Admissions





2.4 GPA (2.8 nonresidents)

60 UC transferable semester units by the end of Spring 2025

English 1 & 2 or equivalents (TOEFL)

Transferable Math class

4 classes - selected from at least 2 of the following IGETC areas:

Arts & Humanities

Social & Behavioral Sciences

Physical & Biological Sciences

Minimum UC Transfer Requirements

Application timeline

August 1

r 1 20

September 1 - 30

October 1 - November 30

December

December - January

March - April

June 1

June - July

UC application opens

Apply for Transfer Admission Guarantee (TAG)

Submit UC application online

FAFSA/Dream Application open for 2025-26

Submit Transfer Application Update (TAU)

Notification of admission decisions

Statement of Intent to Register (SIR) deadline

Waitlist admission notification



Student Preparation



Start

Start Early



Compile

Compile the following materials ahead of time:

 Unofficial transcripts, test scores, awards & honors, activities outside of class, volunteer & employment timelines, and military service dates



Research

Research campuses/majors; apply broadly



Work on

Work on your application in multiple time blocks



Get

Get feedback on your personal insight questions



Check

Check your email often and your spam filter

Importance of accurate details



Statement of application integrity

Academic history

Activities, awards, work experience, community service

Personal Insight Questions

Verification of application information






Comprehensive review

What campuses may consider

- Major Preparation
- . G.E./Breadth Requirements
- Strong GPA
- Special talents or achievements
- Student context







Create an account

EMAIL

You will continue to use this email throughout the UC application process so choose an email you use frequently!

PASSWORD

Keep your password secure. It must include:

- Uppercase and lowercase letters
- . A number
- A special character



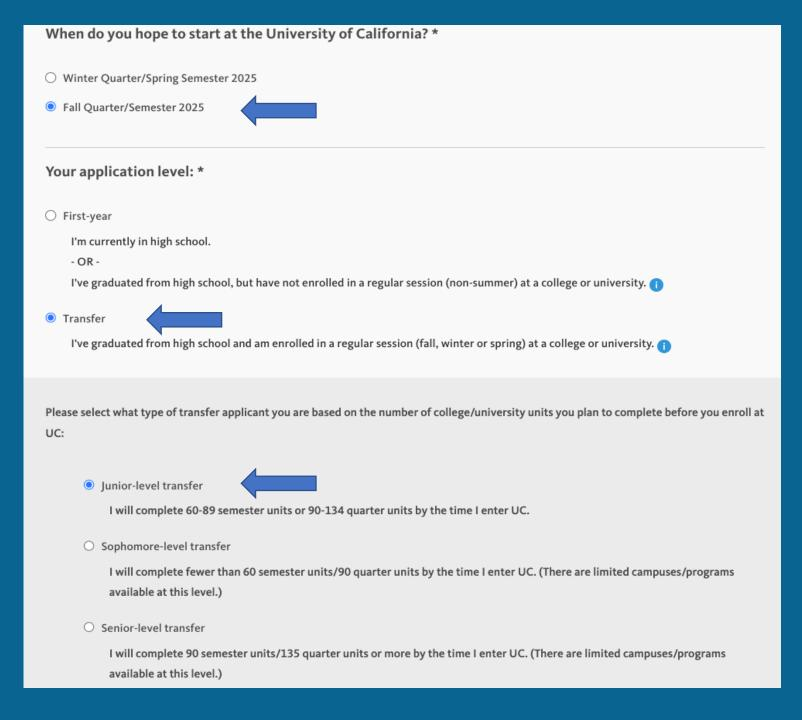
Create an account

Email address *
Email address *
Confirm email address *
Confirm email address *
Password * Show password
Password *
Your password must contain: - 8 to 30 characters
And meet at least three of the following requirements: - An English lowercase letter (a-z) - An English uppercase letter (A-Z) - A number between 0-9 - A special character: !@#\$%^&*+<>?
The University of California uses the information requested on the application to process your application for admission, scholarships, and statistical analysis and reporting. Please see our <u>Privacy Policy</u> for
more details.

 By checking this box, you are confirming that you have read and agree to our <u>Terms of Use</u>.

Create account

Creating the application







ivavigating the application

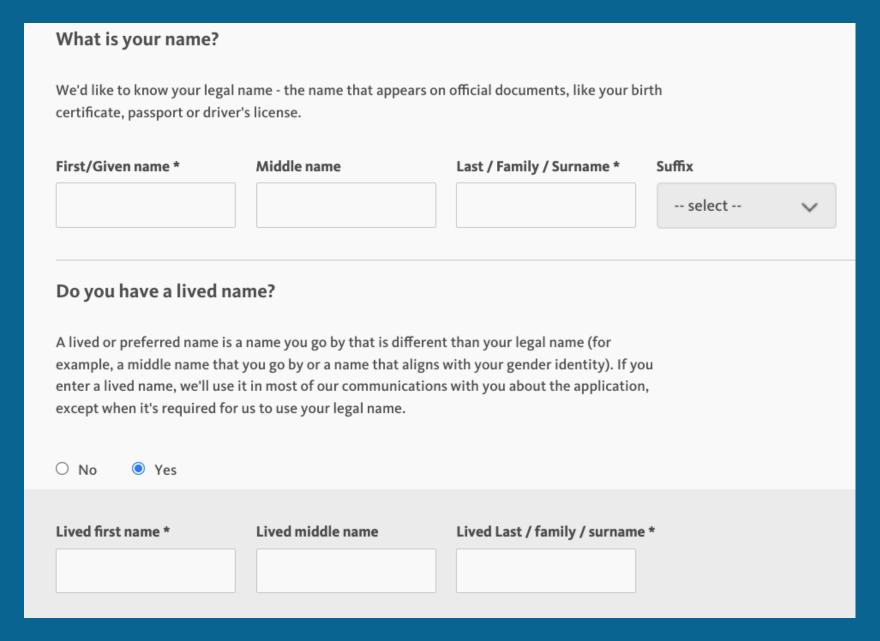


✓ About you	NEW
▼ About you	
Personal information	\odot
Contact information	\odot
Citizenship & residency	\odot
Demographics	\odot
Your background	\odot
Your household	\odot
Parent information	\odot
Statement of Legal Residence	
Review	
> Campuses & majors	
> Academic history	
> Test scores	
> Activities & awards	
> Scholarships & programs	
127 127 12 12 12 12 12 12 12 12 12 12 12 12 12	

About you – lived or preferred name

UNIVERSITY

CALIFORNIA

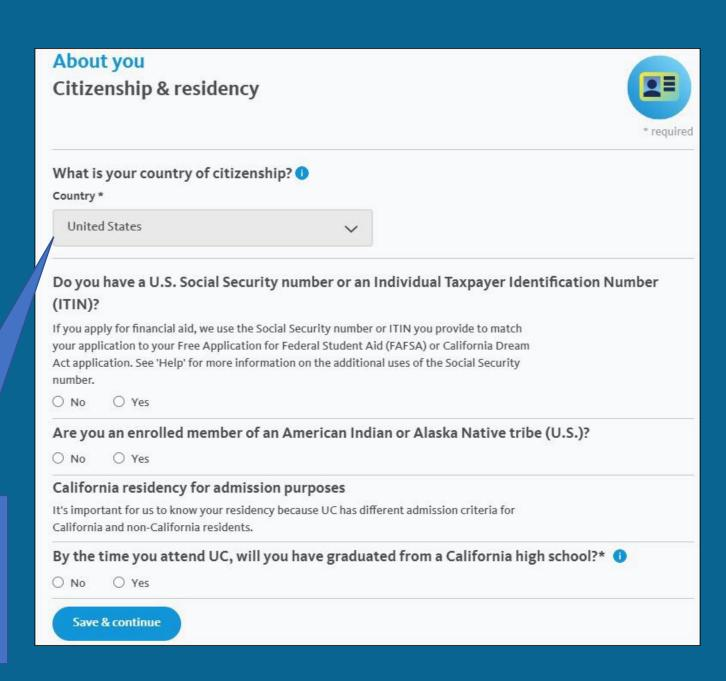


About you – citizenship & residency

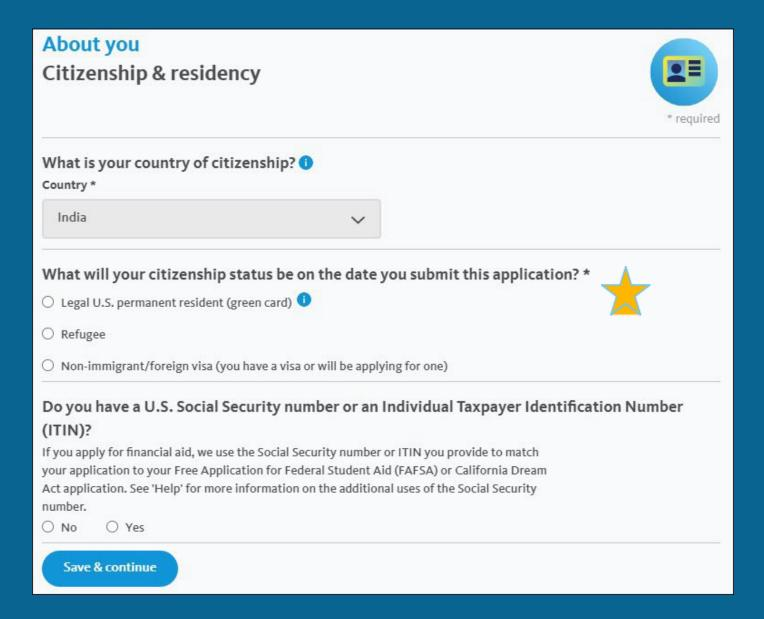


AB540 Students select "No Selection" from the menu





About you – citizenship & residency for non-US residents





About you - household





About you

Your household



* required This section helps us get a better understanding of your parents, legal guardians or those who support you at home. Your home address This is the permanent home address you entered on the contact information page. We'll refer to it in the next few questions. 1234 Main Street San Ramon California 94583 Who lives with you at your permanent home address? Please provide information about your parents who live at this address. Your parents can be your biological or adoptive parents, stepparents or legal guardians. One Parent Two Parents O Legal guardian(s) Clear Other What was the total income earned in 2023 by your parents or legal guardians? 1 We may use this information to help us determine if you're eligible for certain outreach programs, scholarships, and the application fee waiver. This information is not used for financial .00 \$ 30000 How many people were supported by this income? 1 Number of people

About you - household





About you

Your household



* required

This section helps us get a better understanding of your current living situation.

Your home address

This is the permanent home address you entered on the contact information page. We'll refer to it in the next few questions.

1234 Main Street San Ramon California 94583

Do you live by yourself?

No Yes

What was your total income earned in 2023? () (Include your spouse's income, if relevant)

We may use this information to help us determine if you're eligible for certain outreach programs, scholarships, and the application fee waiver. This information is not used for financial aid.

income	
	١.
	٠.(
	Income

How many people were supported by this income? 1

Number of people

About you – Parent Contact Information

Parent's contact information					
Providing this information is optional and not related to the admissions decision process.					
First / Given name	Middle	Last / Family / Surname	Suffix		
			Suffix 🗸		
Email address					
Is this parent's addre	ess the same as yo	our home address?			
○ No ○ Yes					
Can we share your parent's contact information with UC campuses and programs?					
If you check this option, your parent may receive information about admissions tips, updates and reminders from UC campuses (even ones you haven't applied to) and outreach programs. They may contact them before or after you've submitted the application.					
☐ I authorize the University of California to share my parent's contact information.					



About you – Statement of Legal Residence



UNIVERSITY

CALIFORNIA

About you

Statement of Legal Residence



* required

To determine your University of California (UC) tuition, applicants must indicate if they would like to be evaluated for a Residence Classification via the Statement of Legal Residence (SLR). You must meet UC requirements to qualify for in-state tuition, regardless of your classification in another system. Parents is defined as natural or adoptive parents, not stepparent. Your answer below has no bearing on your admissions decision.

The following three requirements must be established more than 365 days immediately prior to the residence determination date:

- 1) Physical Presence You and your parents must be physically present in California. If you moved to California primarily to attend the University of California or another school, you are ineligible for a Resident classification for tuition purposes.
- 2) Intent to remain in California You and your parents must have established your intent to make California your permanent home and must have relinquished ties to any prior place of residence outside of California.
- 3) Immigration status You and your parents must be citizens or permanent residents of the United States or be present under a valid I-94 for an eligible visa, and have held that immigration status.

Applicants who do not satisfy all three parts may qualify for a Special Circumstance, Exemption, or Waiver provision (such as an AB 540 🖾 nonresident supplemental tuition exemption) and will be asked to submit additional supplemental information at a future date. For further explanation, read the full UC Residence Policy and Guidelines [7].

Note: Undocumented students should use these instructions [2] for completing the SLR.

Would you like to be evaluated for California residency for tuition purposes? *







Campuses & majors

Choose campuses

Each UC campus has different strengths and unique environments. Applying to more than one campus will increase your chances of being admitted to UC and finding a campus that's right for you.

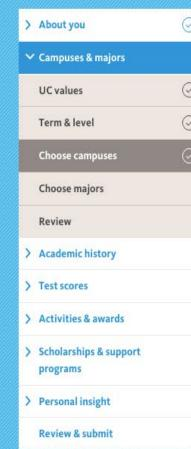
There is an application fee of \$80 per campus, which you'll pay once you submit your application.

You may qualify for a fee waiver which will allow you to apply up to four campuses for free. Make sure you've completed your family's income and size on the <u>Your household</u> page.

YOUR ESTIMATED COST: \$0

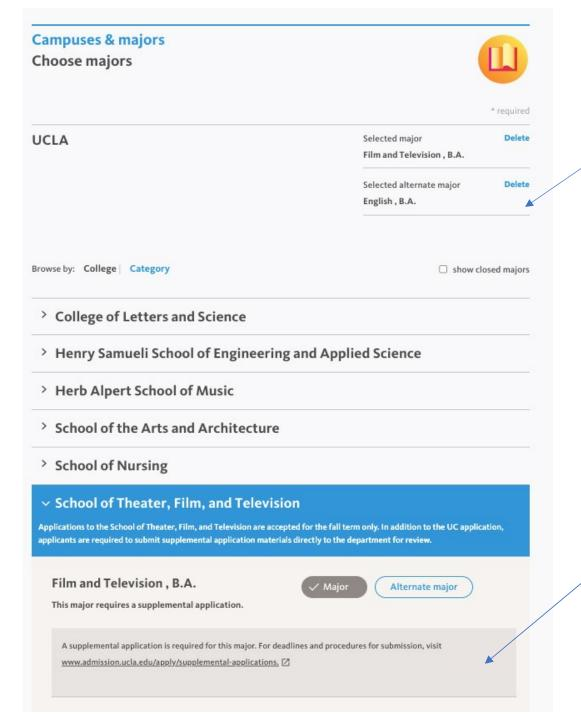
Save & continue





Campuses and majors — Choosing your major(s)

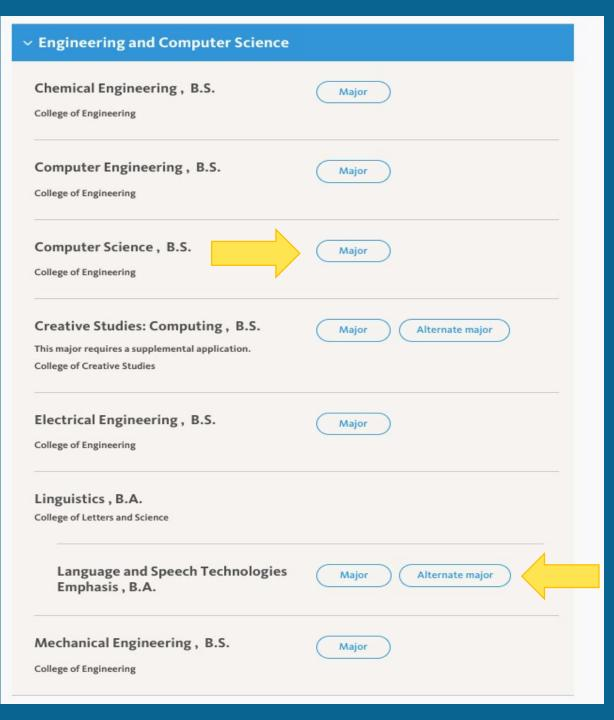
Note: Berkeley NOW allows students an alternate major



Choose an alternate major whenever possible

When you choose certain majors, information about supplemental applications may appear







Ranking UC San Diego colleges



If applying to UC San Diego, applicants must rank the colleges in order of their preference.

You must read about UCSD's college system before being able to rank them.

This information does not influence your chances of admission to UC San Diego!

. Yo sy

UNIVERSITY

CALIFORNIA

OF

Campuses & majors

Rank colleges



UC San Diego college ranking *

When we ask you to "rank" the colleges, we're asking you to state your preference for college assignment, should you be offered admission to San Diego. <u>Learn more about UC San Diego's college system.</u>

Your rankings will **not** affect the evaluation of your application or your major selection.

Thurgood Marshall College

Instructions: To re-order the list below, select a college and drag and drop it into a new position. You can also click on the arrows to reposition the colleges.

You can	also cli	ck on the arrows to reposition the colleges.	•	
Rank		College		
1		Earl Warren College	~	
2	**	Eighth College	~	^
3	**	Eleanor Roosevelt College	~	^
4	**	John Muir College	~	^
5		Revelle College	~	^
6	***	Seventh College	~	^
7		Sixth College	~	^

Ranking UC San Diego Colleges

- Earl Warren 3 upper division GE
- Eleanor Roosevelt 2 lower division courses
- John Muir 1 upper division writing course
- Revelle 1 year of Calculus / 5 quarters of science / foreign language (okay from high school)
- Thurgood Marshall 2 upper division courses
- Sixth 2 upper division courses
- Seventh 2 lower division writing intensive courses and one upper division research project
- Eighth (new) 2 upper division courses in Critical Community Engagement



Transfer Admission Planner (TAP)



Academic history

Transfer Admission Planner



* required

If you have entered your school and coursework information in the UC Transfer Admission Planner (TAP) and indicated you plan to apply to UC for Fall Quarter/Semester 2023, your information may be available for import into your UC application.

Please enter the login ID and email address used for your TAP account and click on "Import data from TAP" to copy your information. This will delete all previously entered academic history information.

Click "Save & continue" if you do not have a TAP account.

TAP login ID

TAP login ID

TAP email address

TAP email address

☐ My UC TAP email address is the same as my UC application email address

Import data from TAP

UNIVERSITY
OF
CALIFORNIA

Save & continue

Academic history

High school information

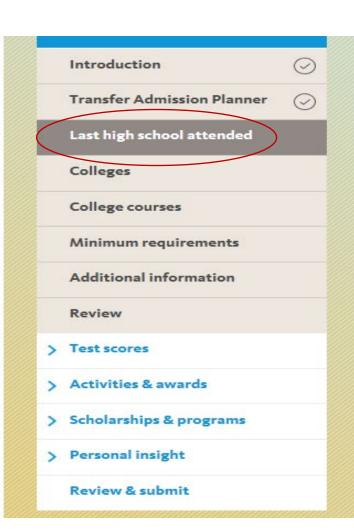


SOUTH BAY ADULT SCHOOL REDONDO BEACH, CA

When did you attend this high school? *

	Month *	Year *			
Start date:	Month* ~	Year	* ~		
End date:	Month * 🗸	Year '	* ~		
Degree, di	ploma, or certif	fication rec	eived.		
None		~			
When did	you receive you	ır degree, d	iploma (or certific	ation?
Month	Year				
Month	∨ Yea	r ~			

You can also indicate if you attended school outside of the United States for any other part of High School/secondary school

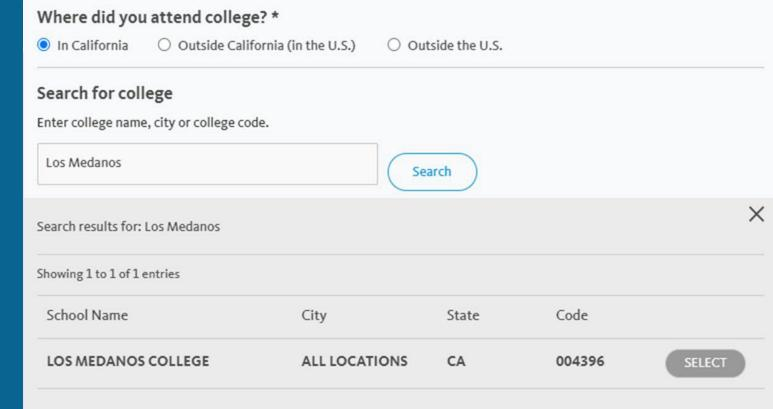


Colleges attended



Note:
UCLA
Extension can
be found by
typing
"UC Los
Angeles
Extension"

UNIVERSITY
OF
CALIFORNIA



Can't find your college?

- Make sure you have selected the correct location (In California, Outside California or Outside the U.S.)
- Check for any misspellings.
- Try entering just the unique words in the college name, leaving out words such as college, university, saint or abbreviated words like ST and STA.

Still having trouble finding your college?

Please correct the college's name and search again. California colleges must be selected from the list. If you attended a vocational or trade school and it is not in the list, you can report the school and course information under Additional Information as additional comments.

Cancel

College information



Adding college information

- Once the correct college has been selected, applicants will enter their dates of attendance, grading system and level of degree or certification received.
- Don't forget to include any colleges attended while in high school!

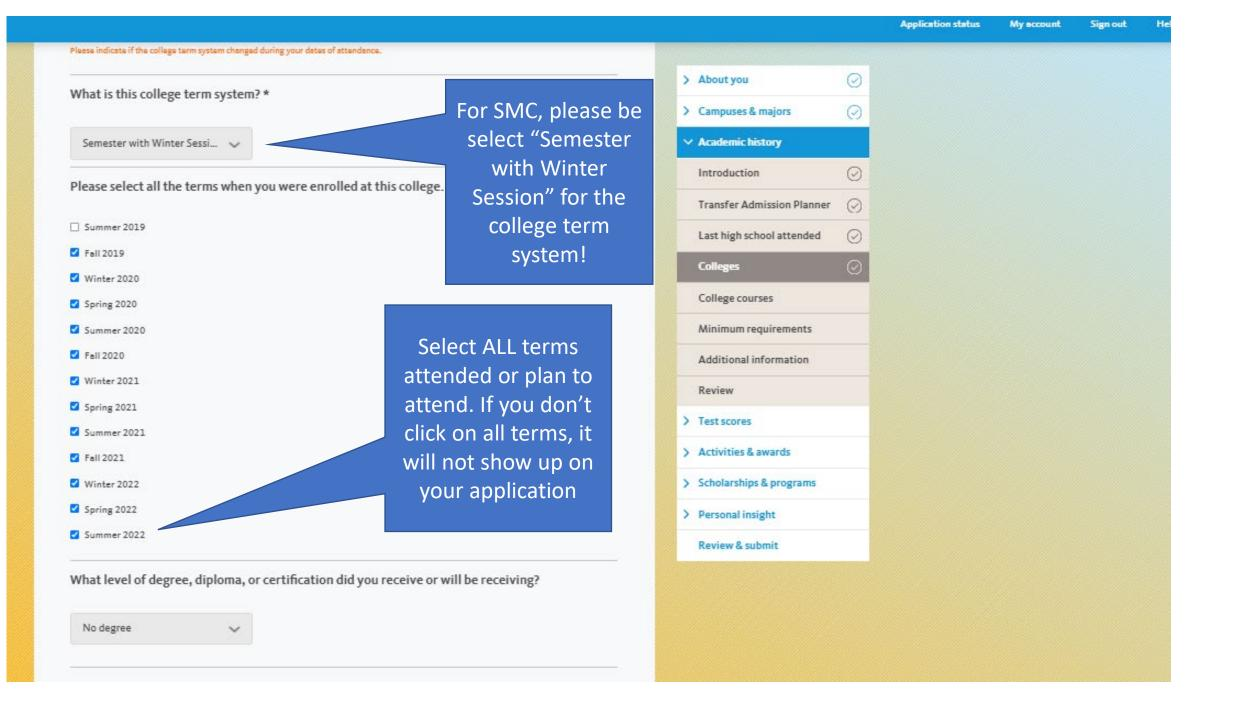


Academic history College information **DIABLO VALLEY COLLEGE, 004295-3** ALL LOCATIONS, CA When did you attend this college? * Month Year Year ' Month * Start date: End date: Month * Year Is this your current or most recent college? * O Yes O No What is this college's grading system? All CA Community Colleges use A B C D F grading system which include all letter grades, credit/no credit, pass/no pass, incomplete, withdraw, academic renewal, in progress and planned grades. BABCDF During your attendance, did the college's term system (quarter or semester) change? * O No O Yes Did you or will you receive an Associate for Transfer or UC Transfer Pathway (UCTP) Associate's degree?

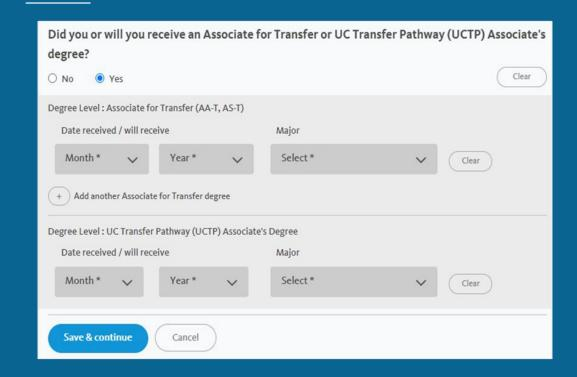
○ No ○ Yes

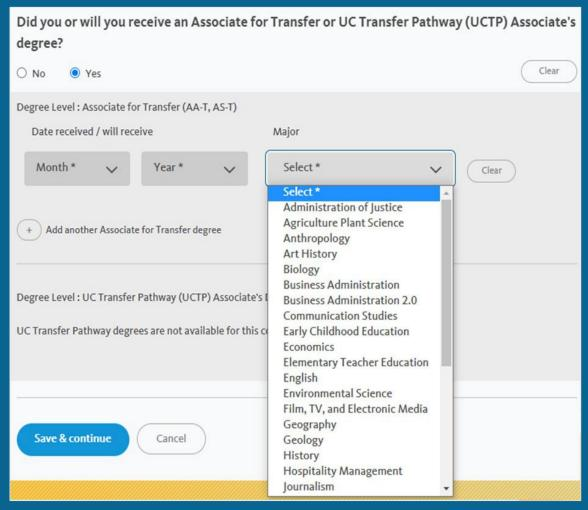
What level of degree, diploma, or certification did you receive or will be receiving?





Associate for Transfer and UC Transfer Pathway







Entering courses -ASSIST



Selecting coursework

Beginning with the first term, enter all coursework completed.

- Select UC-transferable courses from the course list.
- Any non-transferable courses need to be entered manually.

UNIVERSITY
OF
CALIFORNIA

Tip: Have an unofficial copy of your transcript(s) handy for this section.

Academic history

Enter term courses and grades



Click on a department to see the list of courses offered. Select the courses you took and the grades you received.

If your courses aren't listed, click "I don't see my courses" at the bottom of the page and enter them manually.

Please report all grades received for all courses you enrolled in, including withdrawals, incompletes and courses you may have repeated at a later date.

DIABLO VALLEY COLLEGE

Grading system: ABCDF

ALL LOCATIONS,CA

Term system: Semester

College code: 004295

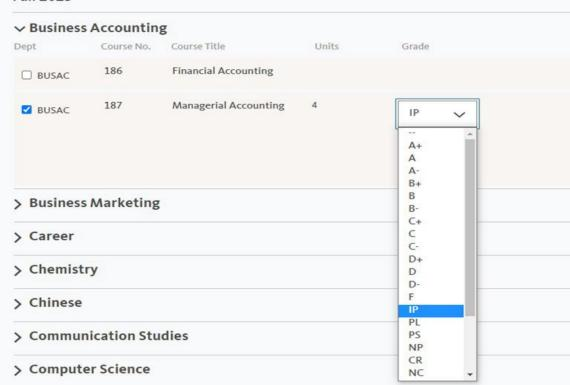
Grade Codes

AR - Academic Renewal CR - Credit EW - Excused Withdrawal IN - Incomplete IP - In Progress NC - No Credit NP - No Pass PL - Planned

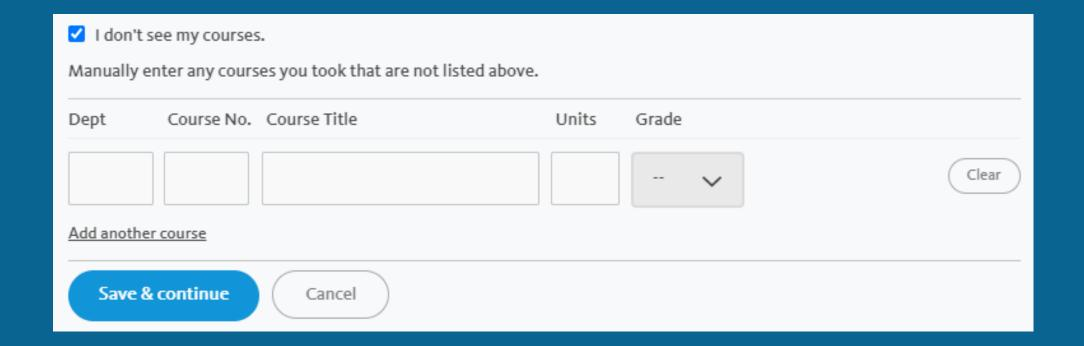
PS - Pass WF - Withdraw Failure WI - Withdraw

WU - Withdraw Unauthorized

Fall 2023

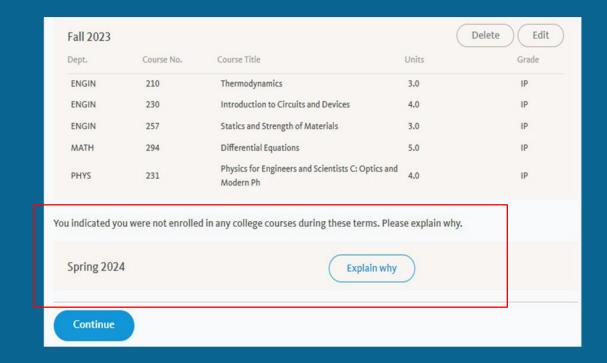


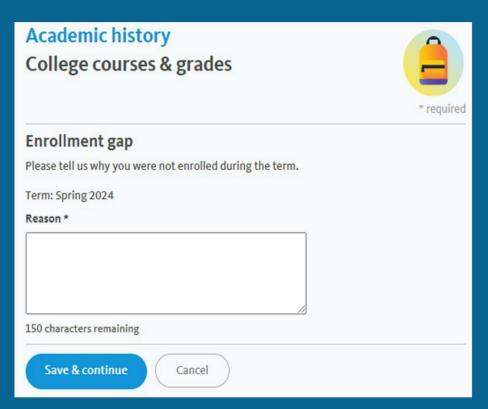
Entering courses - manually





Enrollment gap









UNIVERSITY
OF
CALIFORNIA

0	In progress
0	Planned
0	None planned / not completed
0	Completed with a grade of C or better
Wŀ	nat is the status of the second course? *
0	In progress
0	Planned
0	None planned / not completed
0	Completed with a grade of C or better
	4
Co	ollege / University mathematics
Pri	or to transfer, will you complete one transferable college c
and	d qualitative reasoning? *
0	In progress
0	Planned
0	None planned / not completed
0	Completed with a grade of C or better

If your entered coursework appears to be missing the required English or math courses, you will need to indicate your plan to complete these courses on this screen

Additional information



UNIVERSITY OF CALIFORNIA

Academic history

Additional information



-lave you ever been on academic probation? *	1	ave	you	ever	been	on	academic	probation? *
--	---	-----	-----	------	------	----	----------	--------------

O No

O Ye

Additional comments

If there's anything else you want us to know about your academic history, you can do so in the space below. But remember, you should use this space only if you want to describe anything that you have not had the opportunity to include elsewhere in this section (for example: a break in attendance, poor grades in a particular course or year, specific information about your school environment or policies that affect your academic record or choices for classes).

International applicants: If you selected Other as your school's grading system, please explain the grading system here.

550 characters remaining



6

Test scores

AP exams



* required

College Board Advanced Placement (AP) Examinations

AP exams are not required for admission to UC, but if you have taken or plan to take any AP exams, you can report them on this page.

Do you have any AP exams (planned or completed) to report? *

Add AP exam

You can enter your AP exams (including those that you're planning on taking) one at a time by clicking the "Add AP exam" button below. You'll be able to enter information about each individual AP exam in the follow-up questions. When you have finished entering all of your scores, click "Save & continue."

Add AP exam

Similar questions are asked about IB exams, TOEFL or IELS test scores and International Exams....

Activities and awards



Applicants can enter up to 20 activities across 5 categories.

Enter the activities and categories that best reflect your interests and achievements.

Students are not required to have an entry for each category.

UNIVERSITY CALIFORNIA

Activities & awards

Add activities & awards



You can enter your activities and awards one at a time. First, select a category from the dropdown menu below. Once you've selected a category, you'll be able to tell us more about the activity or award in the follow-up questions.

Description of categories

Award or honor: We want to know about the awards and honors you've received that mean the most to you.

Educational preparation programs: Any programs or activities that have enriched your academic experiences or helped you prepare for college.



Extracurricular activity: These could include hobbies, clubs, sports or anything else you haven't had the chance to tell us about.


Volunteering / Community service: These are activities you've donated time and effort to without getting paid.

Work experience: This is for telling us about any paid jobs or paid internships you've had. 1



Activity/Award [1]

Category*



Save & continue

Cancel

Activities and awards

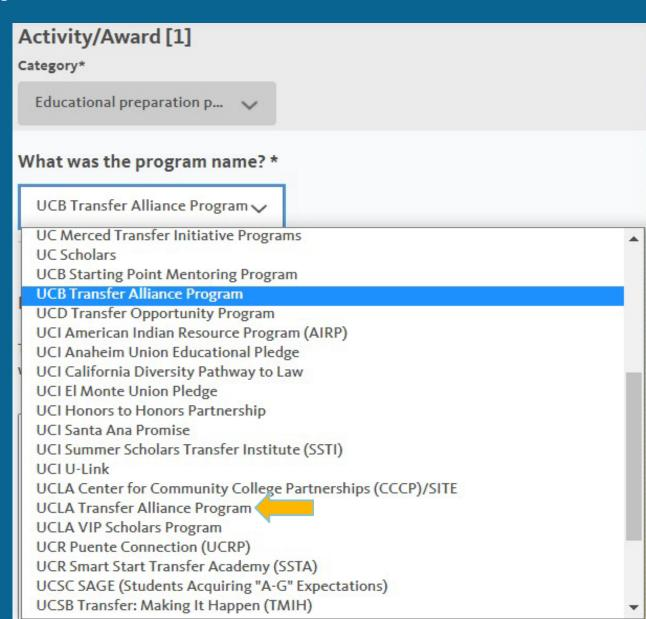
When describing the activity, focus on your **role**, **responsibility** and **accomplishments** rather than just describing the activity itself.



Activity/Award [1] Category*	
Educational preparation prog	gram 🗸
What was the program na	me? *
select	~
Briefly describe the progr	am. * 🛑
Think about the program's main for while participating in the program	ocus, your experience, and what you accomplished and learned n.
350 characters remaining	
When did you participate	in the program? *
If you participated in the program summer.	during the summer, select the grade you were in before that
9th grade	
☐ 10th grade	
☐ 11th grade	
☐ 12th grade	
☐ After 12th grade	
How much time did you sp	pend in the program? *
Hours spent per week:	
Weeks spent per year:	
Save & continue Ca	nncel

Activities and awards – educational programs





Scholarships and Programs



UNIVERSITY
OF
CALIFORNIA

Scholarships & programs

Apply for scholarships



You can apply to a number of UC scholarships (that means free money) right here in the application. The scholarships listed below are awarded to students with specific backgrounds, academic interests or career objectives. If you don't see any categories that are relevant to you, don't worry. In addition to these scholarships, each campus and many alumni associations award a variety of scholarships that recognize students' achievement and potential.

You'll also need to file a Free Application Free A

Click on a category to view the list of scholarships and check the boxes for the scholarships that you'd like to apply to.

Expand All

- > Academic major or interest
- > Affiliation with group, program or organization
- > Ancestry and descendants
- Career plans
- > Ethnicity, national origin or religion
- > Extracurricular activities & work experience
- > Family circumstances and relationships
- > Health / disabilities
- > School or geographic affiliation
- > Transfer students

Personal insight questions

Each question aligns to one or more of the comprehensive review factors campuses consider in their admissions decisions.

Transfers must answer one required question and select three others

Maximum of 350 words for each response

All questions have equal value; there is no advantage or disadvantage to choosing certain questions over others



Personal insight questions

Respond to 3 of the 7 additional prompts. Remember, all questions hold equal value!

350 words maximum per response

Tip: Work on your PIQ responses in a separate document to check for spelling and grammatical errors. Once ready, copy and paste them into the UC application





Personal insight

Personal insight questions



You'll need to answer 4 questions: One question is required, and 3 are your choice.

We realize that not all questions apply to all applicants, so be sure to select the 3 questions that you believe give us the best information about you.

All 8 questions are given equal consideration in the application review process. Responses to each question should be between 250-350 words. Personal insight questions

Want a copy of the personal insight questions emailed to you? It's a good idea to work on these before you enter them in the application.

Email questions



Please answer the required question

Please describe how you have prepared for your intended major, including your readiness to succeed in your upper-division courses once you enroll at the university.

Answer

Please answer any 3 questions below

 Describe an example of your leadership experience in which you have positively influenced others, helped resolve disputes, or contributed to group efforts over time.

Answer

Every person has a creative side, and it can be expressed in many ways: problem solving, original and innovative thinking, and artistically, to name a few. Describe how you express your creative side.

Answer

3. What would you say is your greatest talent or skill? How have you developed and demonstrated that talent over time?

Answer

 Describe how you have taken advantage of a significant educational opportunity or worked to overcome an educational barrier you have faced.

Answer

5. Describe the most significant challenge you have faced and the steps you have taken to overcome this challenge. How has this challenge affected your academic achievement?

Answer

6. What have you done to make your school or your community a better place?

Answer

7. Beyond what has already been shared in your application, what do you believe makes you a strong candidate for admissions to the University of California?

Answer

Continue

Additional comments



Personal insight

Additional comments



If there's anything else you want us to know about you, now's your chance. But remember, you should use this space only if you want to describe anything that you have not had the opportunity to include elsewhere in the application. This shouldn't be an essay, but rather a place to explain unusual personal or family circumstances, or anything that may be unclear in other parts of the application.

- Use this space to describe a situation (personal or academic) that needs further explanation, and it is not captured elsewhere in the application
- Do NOT use this space to respond to an additional Personal Insight Question
- "At this time, my UC Transferable GPA is.....!"

550 words remaining

Save & continue





Review and submit



Before you submit your application, be sure to take the time to review each section.

Only minimal personal information can be updated once the application has been submitted!



Review & submit

Here's your chance to review all of the information you've entered in the application. If you've skipped or missed any required questions, you'll see a "To do" button next to the page below.

Before you submit your application, you should review all the pages and sections below, even if they are marked as complete (indicated with a checkmark). Remember, we want to learn as much about you as possible — so it's a good idea to fill out as much as you can and review all the information you'll be sharing with us.

Before you can submit your application, you'll need to correct any errors or fill out any missing information. Go to the pages with "To do" next to them and click on the button to make your changes.

Continue working

Start submission

Fall quarter/semester 2023

> Expand all

> About you

> Campuses & majors

> Academic history

> Test scores

> Activities & awards

> Scholarships & programs

> Personal insight

Print version

Print version

Gaps in education



If you did not address any gaps in your enrollment earlier in the UC application, you will prompted again here.

If the reported number of units does not meet the minimum requirement, you will need to verify that the units reported are accurate.

 Note: This count does not include AP, IB or A-level exams! Academic review State of legal residence Sign & release

Academic review

We want to do one last check to make sure your academic information is accurate.

If you have missing coursework or gaps in education, you'll need to confirm the information is correct before you can continue with the submission process.

Gap in education



Your academic history indicates a gap of more than five months in your college education. Please use the space below to briefly explain the reason for this gap, and what you did or plan to do during that time. If this is incorrect and you do not have a gap in your education, you can edit your information by clicking the "Edit 'Academic history" button below.

Edit "Academic history"

240 characters remaining

Verify units and applicant level

Junior-level transfer students must have a minimum of 60 semester units or 90 quarter units.

Based on the coursework information you provided in "Academic history," the number of units you reported (47 semester/70.5 quarter units) does not meet the minimum required for the level you selected. This total, however, does not include units you may have earned from AP, IB, and/or A-level exams.



Payment

* required

If you think the coursework total (without exams) is incorrect, click on the button below to return to "Academic history" to edit your courses. If the total is correct, or if you believe you will have the minimum units with test scores you've reported, please check the box below to confirm your courses are accurately reported.

Edit "Academic history"

I confirm that I have reported the correct number of units. *



Save & continue

Back

Billing summary and fee waiver



- There is an \$80 applicant fee per campus (\$95 for international applicants).
- If eligible for the UC application fee waiver, that will be noted on this screen. Applicants must accept the fee waiver.
- Application fees may be paid by credit card or check.

Academic review

Billing summary

Please review your campus selections and application fees below.

Sign & release

Payment

The application fee is \$80.00 for each UC campus.

Selected campus	Fee	
Berkeley	\$ 80.00	
Irvine	\$ 80.00	
Los Angeles	\$ 80.00	
Riverside	\$ 80.00	
Santa Cruz	\$ 80.00	
Total due	\$ 400.00	

Fee waiver

You've qualified for a UC application fee waiver.

The fee waiver allows you to apply to up to four campuses for free.

Would you like to accept the fee waiver? *

O Yes O No

Continue to payment *

Application fees are not refundable. Once your application has been submitted, you are expected to pay for all your campus choices, even if you cancel a campus at a later date.

Before proceeding to the payment process, you must agree to the following statement(s):

- I understand that I am responsible for paying all appropriate application fees and that my application will not be processed unless I submit the fees, or an approved fee waiver, by the date requested.
- I reviewed my application in its entirety, and made all necessary updates and corrections. I understand that I won't be able to change most of the information in my application once I submit it. I am ready to pay and submit.

UNIVERSITY
OF
CALIFORNIA

* required ___

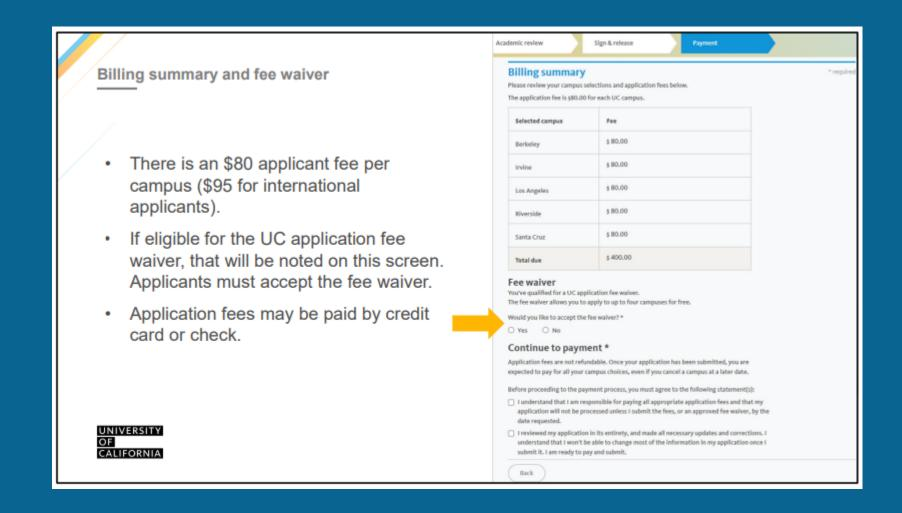
Back



Submission confirmation

After submission, be sure to make note of the following:

- Application ID
- Date submitted
- Payment method
- Confirmation ID





Release authorizations and Statement of Integrity

Release authorizations If you agree with a statement below, check the box next to it. These conditions are all optional and not agreeing will not affect your admission to the university. Not agreeing with a condition may have other consequences, so please read each one carefully. You may log back in to your application at any time to change these preferences. ☐ I authorize the University of California to release application information, including copies of my application, to outside agencies that award scholarships. Without this authorization, your application will not be shared with outside agencies that provide scholarships. ☐ I authorize the University of California to release biographical information from my application (including information regarding my ethnicity and sexual orientation) to recognized UC organizations and alumni groups that may wish to contact me before and after admission decisions are made. ☐ I authorize the University of California to release to my school or college counselor/counseling office (or sponsoring agency) information regarding my application, including transcripts and other supporting documents, as they relate to my admission and scholarship status. If you do not check the box, UC may not inform your school or counselor whether you have applied or been admitted. ☐ I authorize the University of California to release to my parents/legal guardian or spouse information regarding my application, including transcripts and other supporting documents, as they relate to my admission and scholarship status. Without this authorization, information regarding your application will not be disclosed to your parents/legal guardian or spouse. For example, if you do not check the box, they cannot inquire about the receipt of your application, transcripts or other supporting documents, nor inquire about the status of your application.

UNIVERSITY
OF
CALIFORNIA

Electronic signature and Statement of Integrity *

By submitting this application, you authorize the University of California to release application information, including copies of your application, to any UC campus for admission or scholarship consideration.

View Statement of Integrity [PDF] [2]

I certify that my application and all information submitted during the admission process — including my academic record, personal statement, awards, activities, and supporting materials — are my own work, factually true and correct, and honestly presented. I understand that I am responsible for the accuracy of the application and that the University of California may verify the information.

I further understand that withholding information or giving false information or other misconduct prior to enrollment as described in the UC Policy on Student
Conduct and Discipline
MISCONDERS (AND ADDITION OF ADDITION OF

Date that you are submitting this application: July 20, 2022

Save & continue

Back

Application status

Once submitted, applicants can log back into their UC application to view the available options listed in the navigation menu.

Changes to the UC application are limited once submitted.





Application status

Submitted application

Fall quarter/semester 2024

Application ID: 2940114 Submit date: 06/23/2023

Campuses applied to:

Campus	Date Forwarded
UC Irvine	
UC Riverside	
UC San Diego	
UC Santa Cruz	

View fees & payments

Transfer Academic Update (TAU) • Not submitted

View application

Add a campus choice

Update personal information

Update English language proficiency test

Update IB exams

Update AP exams

Update international exams

Update release authorization

UC application center



WHERE DO UC YOURSELF?

UNIVERSITY

CALIFORNIA

Getting help

If you have questions, please contact the application helpdesk:

ucinfo@applyucsupport.net

Or call the UC Application Center:

Within the U.S.: (800) 207-1710

Outside the U.S.: (925) 298-6856

Helpdesk hours:

Monday-Friday: 10am-6pm PST

Saturday & Sunday: Closed

November & December hours:

November 1-18: Monday-Friday, 8 a.m.-10 p.m. PST

November 21-23: 8 a.m.-11 p.m. PST

November 25-27: 8 a.m.-11 p.m. PST

November 28-30: 8 a.m.-midnight PST

December 1:8 a.m.-6 p.m. PST

Closed on the following holidays:

Nov. 24, Dec. 25 & Jan. 1

THANK YOU